

# UNITED SEMICONDUCTOR JAPAN

# **Environmental Report 2023**

# UNITED SEMICONDUCTOR JAPAN Environmental Report 2023

Contents	
President's Message	2
Corporate Profile	2
Environmental Policy	3
Environmental Activity Plan	4
Data on Environmental Burden in Business Activities	5
Environmental Targets and Results	8
Initiatives for Environmental Targets	9
Activities for the Reduction of Environmental Burden	14
Efforts to Enhance Safety and Security in Plant	16
Activities for the Regulations on Chemical Substances	16
Compliance with Environmental Laws and Regulations	17
Environmental Audit	17
Environmental Educational and Enlightenment Activities	18



UNITED SEMICONDUCTOR JAPAN Environmental Report 2023 describes the results of activities undertaken by United Semiconductor Japan Co., Ltd. (USJC) based on our environmental policy and initiatives.

The report covers our activities in 2022 (January 1 to December 31, 2022), and also includes some activities undertaken prior to January 1, 2022.

## President's Message



President: Michiari Kawano

# Contributing to the Sustainable Development Goals (SDGs) by Enabling a Smart Society with Our Customers

Sustainable Development Goals (SDGs) were adopted by United Nations in 2015. To achieve the 17 targets of SDGs by 2030, business sectors are expected to play a big role in innovation to solve the global environmental issues, such as water, energy, sustainable production and consumption and climate change.

Since starting operations in 1984, Mie Plant has endeavored to continue business in harmony with society and the environment together with our employees through activities to prevent global warming, reduce chemical substances and waste.

USJC aim to realize a smart society with our customers, contribute to the innovation which solves social and environmental issues in order to achieve SDGs by providing customers with technology platforms based on our expertise for semiconductors embedded in "Automobile" and "IoT".

In addition, we contribute to realize a decarbonized society in 2050 in regional cooperation with Mie Prefecture and Kuwana City, where our manufacturing base is located.



## Corporate Profile

Location
Principal Office: 2000, Mizono, Tado-cho, Kuwana, Mie, Japan
Headquarters: CONCURRED Yokohama, 3-1 Kinkocho, Kanagawa-ku, Yokohama, Kanagawa, Japan

- President: Michiari Kawano
- Date of Establishment: December 1, 2014
- Business Description: Semiconductor manufacturing
- Employees: 1,136 (April 1, 2023)
- Mie Plant: 2000, Mizono, Tado-cho, Kuwana, Mie, Japan



Mie Plant



# **Environmental Policy**

USJC is constantly thinking about the role we should play in our business activities to realize a sustainable society, and we effort to reduce the environmental impact. We have established an environmental policy and set "Important Themes" to prioritize our efforts toward realization.

### Environmental Policy

We contribute to the realization of a sustainable society that balances both economic growth and environmental conservation with our customers, through the state-of-the-art semiconductor manufacturing technology with our expertise.

#### Operational Principles

We work to reduce the environmental impact of the semiconductor manufacturing lifecycle with the following principles.

We aim to achieve both economic growth and global environmental conservation with our customers and contribute to the realization of a sustainable society.

- 1. Conform to environmental regulations around the world and keep our promises to customers.
- 2. Effectively and continually improve our environmental management system, and work hard to improve our environmental performance.
- 3. Develop products with outstanding environmental characteristics.
- 4. Promote sustainable use of energy, water, and resources in the semiconductor manufacturing life cycle, as well as mitigate climate change and adapt to it in the international environmental protection framework.
- 5. Manage and reduce chemical substances appropriately and promote waste control and recycling to prevent environmental pollution.
- 6. Improve employee's environmental conscious through environmental and social contribution and biodiversity preservation activities.
- 7. Disclose environmental information and maintain ongoing communication with stakeholders.

#### • Priority Items

USJC will implement the following priority items in compliance with USJC Environmental policies.

Contribution to the realization of a smart society by providing semiconductor manufacturing technology

We will contribute to the realization of a smart society and promote reduction of environmental impact by providing customers with environment-friendly technologies, prototype services.

Reduction of environmental impact in our foundry business

We will reduce environmental impact by promoting energy-saving policies, yield improvement, improvement of operational efficiency, management and reduction of chemical substances, and recycling of waste.

Improvement of each employee's environmental consciousness

We will contribute to the community's environmental society, promote biodiversity conservation activities, and improve each employee's environmental consciousness.

## Environmental Management System

USJC is implementing an environmental action plan based on an environmental management system that conforms to ISO 14001:2015, and are working to continuously reduce our environmental impact.

Our environmental activities aim to contribute to realize a smart society by providing environmentally friendly technology services to our customers, and to realize a decarbonized society and the SDGs by addressing priority items.

Scope of Environmental Management System

- Mie Plant: Manufacture of LSI
- Headquarters: Customer engineering, Design Support, Business Control of LSI

# 14 LIFE BELOW WATER

Improvement of Each Employee's Consciousness Environmental and Social Contribution Activities



Technology Services Reducing Environmental Impact of Our Foundry Business

Providing Environmentally Friendly



Providing Environmentally Friendly Technology Services



Reducing Environmental Impact of Our Foundry Business

> Energy Saving Activities Introduction of Renewable Energy



Recycling and Reducing Use of Water

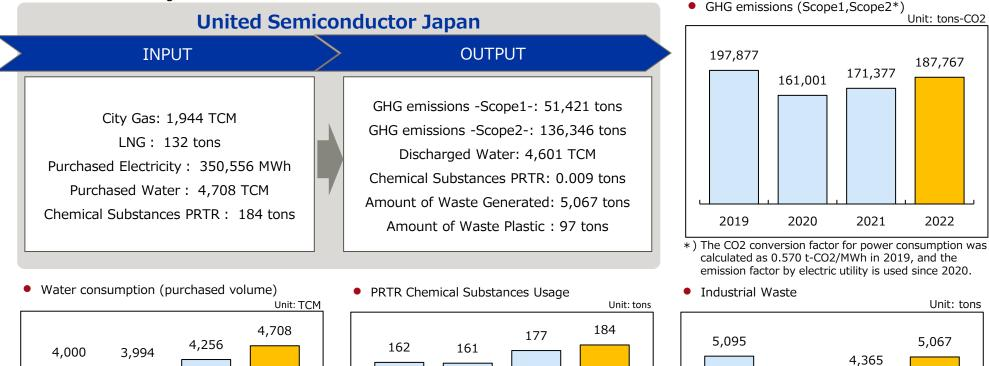
## Environmental Targets

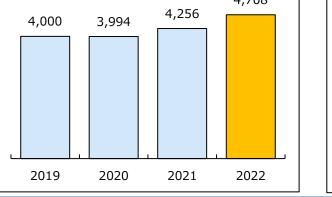
We have set environmental targets to be achieved by 2025 and aim to contribute to the SDGs through our environmental activities.

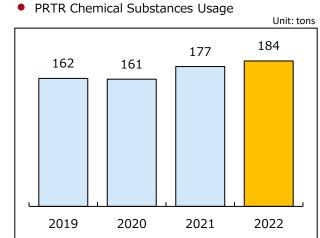
	Environmental Targets Items		CY2025 Annual Targets
1	Promoting activities related to technologies contributing to realize a smart society	12 CONSIGNATION 13 LANAR	Implementing 2 promotion activities
2	Reducing $CO_2$ emissions per unit of energy consumption (RV: Results in 2020)	7 criment an interest in	Decrease 24% compared with RV
3	Reducing water consumption per unit (RV: Results in CY2020)	6 tilla kalika Kati panangan	Decrease 5% compared with RV
4	Reducing the amount of waste per unit (RV: Results in CY2019)	12 ECONOMIC HAPPACTON	Decrease 12% compared with RV
5	Implementing environmental and social contribution activities	14 Efferware 15 Efferware Efferware 15 Efferware Efferware 15 Efferware Efferware Efferware 15 Efferware Efferware Efferware Efferware Efferware Efferware Efferware Efferware Efferware Efferware Efferware Effermation Ef	More than 7 times

### CY2022 Key Performance

We have been strategically and gradually expanding production capacity since 2021, and the utilities usage (INPUT) and emissions (OUTPUT) has been increasing.







2021

2022

3,637

2020

2019

## Data on Environmental Impacts of Business Activities

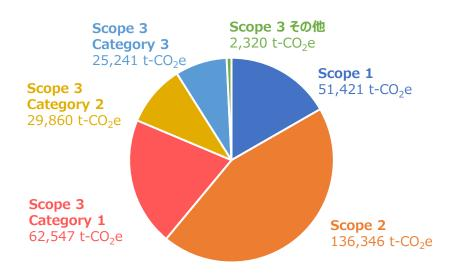
## Greenhouse gas (GHG) emissions in 2022

We calculate our GHG emissions in accordance with ISO 14064-1:2018 and our carbon footprint (CFP) in accordance with ISO 14067:2018.

We will use this information to proactively engage in decarbonization with our customers.

- Calculation period : January 1, 2022 December 31, 2022
- Total GHG emissions: 307,736 t-CO<sub>2</sub>e
- CFP : 781.0 kg-CO<sub>2</sub>e/wafer

[GHG emissions per semiconductor wafer manufactured by the Company].



### Breakdown

Category o	of Emission	GHG Emissions (t-CO <sub>2</sub> e)	Percentage (%)
Scope1 D	Direct GHG Emissions	51,421	16.7
SCODEZ	ndirect GHG Emissions from Supplied Energy	136,346	44.3
Scope3 Indirect GHG Emissions Other than Scope 1 or Scope 2		119,969	39.0
Total Amo	Total Amounts of Emissions		100.0
Breakdowi	n of Scope3	GHG Emissions (t-CO2e)	Percentage (%)
Category1	Purchased Products and Services	62,547	52.1
Category2	Capital Goods	29,860	24.9
Category3	Fuel- and Energy Activities not included in Scope 1 or Scope 2	25,241	21.0
Category4	Transportation,Distribution (Upstream)	378	0.3
Category5	Waste Generated in Operations	320	0.3
Category6	Business Travel	62	0.1
Category7	Employee Commuting	1,440	1.2
Category9	Transportation, Distribution (Downstream)	120	0.1

Global Warming Potential (GWP) of the IPCC 6th Assessment Report has been applied since 2022.

In addition, a part of Scope 3 was calculated using "IDEA Ver. 3.2, Safety Science Research Division, National Institute of Advanced Industrial Science and Technology (AIST)".

## Data on Environmental Impacts of Business Activities

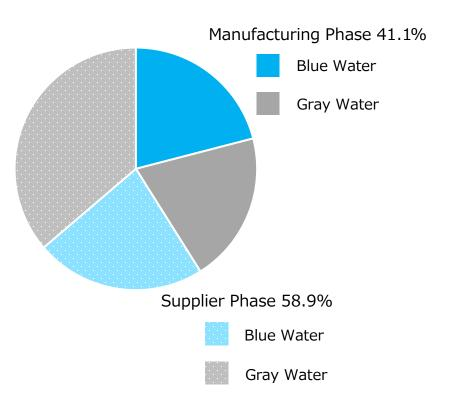
## 2022 Water Footprint

Breakdown

We calculate our water footprint (WFP) in accordance with ISO 14046:2014. We will use this information as our customers, and we work toward sound use and conservation of water resources proactively by visualizing the amount of water used in our supply chain.

- Comprehensiveness: Non-Comprehensive Water Footprint
- Calculation Period: January 1, 2022 December 31, 2022

#### Blue Gray Green 計 **Usage Phase** Water Water Water (m<sup>3</sup>/wafer) (m<sup>3</sup>/wafer) (m<sup>3</sup>/wafer) (m<sup>3</sup>/wafer) Supplier Phase 13.2 21.1 34.3 0.0 Manufacturing Phase 12.2 11.7 23.9 0.0 **Total Volume Usage** 32.7 58.2 0.0 25.5



Citing the Calculation Methodology of The Water Footprint Assessment Manual (2011)

Green Wate : Rainwater withdrawal

Blue Water : Water withdrawal other than rainwater

Gray Water : Amount of wastewater discharged when the pollution concentration of wastewater is diluted until it becomes equal to the environmental standard of the discharge water body (Indicators used: BOD, COD, total nitrogen total phosphorus, SS)

(Indicators used: BOD, COD, total nitrogen,total phosphorus, SS)

In addition, a part of WFP at the raw material procurement stage was calculated using "IDEA Ver. 3.2, Safety Science Research Division, National Institute of Advanced Industrial Science and Technology (AIST) ".

# Environmental Targets and Results

Environmental Targets (CY2021-CY2025)	Contribution to SDGs	Targets CY2022	Results CY2022	Achievement Status
Promoting activities related to technology provision 1 contributing to realize a smart society. (Target: Implement 2 activities each year)	12 RESPONSE AND PRODUCTION AND PRODUCTION	2 promotion activities	2 promotion activities	Achieved
$\begin{array}{l} 2 \\ \text{Reducing CO}_2 \text{ emissions per unit of energy consumption in 2025} \\ \text{(RV: Results in CY2020, TA: Decrease 24\% compared with RV)} \end{array}$	5 <b>ATTROUBLE AND</b> CLARENER CONTINUE CON	Decrease 21% compared with RV	Decrease 27% compared with RV	Achieved
3 Reducing water consumption per unit in 2025 (RV: Results in CY2020, TA: Decrease 5% compared with RV)	6 CLEAN HATES AND SAMPAIGN	Decrease 2% compared with RV	Decrease 9.4% compared with RV	Achieved
4 Reducing the amount of waste per unit in 2025 (RV: Results in CY2019, TA: Decrease 12% compared with RV)	12 RESPONDED DRIVENTION AND PROTOCOME	Decrease 10.5% compared with RV	Decrease 11.2% compared with RV	Achieved
5 Implementing Environmental and social contribution activities (TA: Implement more than 7 activities each year)	14 LEFE <b>15</b> LEFE <b>15</b> ON LAND <b>15</b> LEFE <b>15</b> DEFE	7 activities	7 activities	Achieved

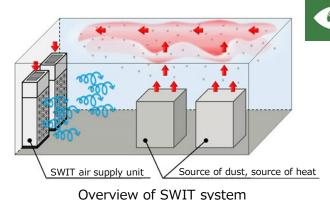
#### Reduce CO<sub>2</sub> emissions from energy consumption

USJC is continuing its efforts to use energy more efficiently.

The production lines of USJC is energy-saving plant used the most advanced technology available when they were constructed.

When the plant was expanded in 2015, we adopted a swirling induction type HVAC system (SWIT) in the wafer fabrication clean room of the semiconductor front-end process for the first time in the world. We have achieved high-quality manufacturing with less environmental impact than conventional air conditioning systems. We have also adopted the same system for expansion of the clean room in 2022, striving to reduce environmental impact and manufacture high-quality products.

We also continue to promote reduction measures by planning and executing efficient energy use to contribute to global warming prevention every year.





13 CLIMATE

## Introduction of High-efficiency centrifugal chiller with new refrigerant

When we replaced the chiller in the plant area starting in CY2020, we selected High-efficiency turbo centrifugal chiller that would help us address climate change that would be effective in both saving energy and reducing the load of refrigerant Freon as a measure to address climate change issues.

By replacing the existing chillers with high-efficiency chillers using CFC-free refrigerants, we have reduced  $CO_2$  emissions from energy use. The Global Warming Potential (GWP) can be reduced from 1,430 times to less than 2 times that of  $CO_2$  by using CFC-free refrigerants such as R-514A.

We are planning to replace two chillers in 2023, and by 2030, we will replace all chillers in our plant with high-efficiency chillers using CFC-free refrigerants which are not subject to the revised Fluorocarbon Emissions Control Act.

We will keep working on energy conservation and global warming countermeasures.

Chiller	refrigerant	comparison
Crimer	renigerant	companioon

ennier reingerane companison		
Existing	New	
R-134a	R-514A	
High	Low	
Freon	Non-Freon	
1430	<2	
	Existing R-134a High Freon	

%Global warming potential



Centrifugal chiller with Non-Freon refrigerant

#### Efforts to improve the ratio of renewable energy

USJC will increase the ratio of renewable energy such as solar power among the electricity used in our plant with the aim of contributing to a decarbonized society.

In 2022, solar panels at Mie Plant generated 986 MWh of electricity.

We will continue to systematically install solar panels on our site.



Solar power panel installed in Mie Plant

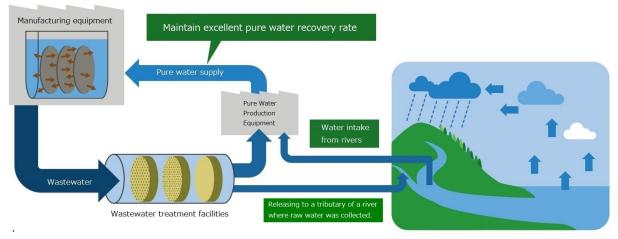
#### Implement measures for efficient use of water

We have been actively working to plan and implement water efficiency measures since FY2013.

#### Water resources cycle

On production lines, we work to conserve water resources by recovering process effluent after pure water use, and recycling effluent into pure water again.

Acid-alkaline and hydrofluoric acid effluent are collected, recycled, and reused to replenish circulating water in exhaust-gas treatment equipment, as washing water, and so on. We are working to realize water resources cycle by returning clean water, properly treated with water treatment systems based on the latest technology, to the rivers joining main rivers from which industrial water is drawn. We will actively strive to improve its water recycling rate and achieve even more effective use of water resources.



#### Overview of water resources cycle

CLEAN WATER AND SANITATIO

## Reduce industrial waste generation

USJC actively implements 3R (Reduce, Reuse, and Recycle) to reduce environmental burden.

We have also installed stirred type crystallizers developed for high concentration fluorine-containing effluent treatment and formed particulate fluorite from recovered high concentration hydrofluoric acid effluent. Through installation of such equipment and sales to chemical manufacturing companies, the company has achieved a mechanism for sourcing recycled hydrofluoric acid.

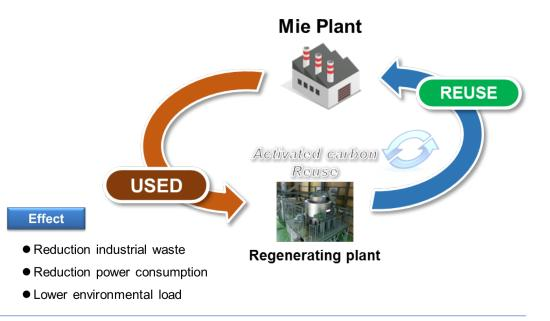
We are also working on the effective use of resources by collecting waste sulfuric acid used at plants and selling it for reuse in wastewater treatment. Additionally, separating the collected waste oil and waste solvents in a proper way, implementing reusing renewable fuels as raw materials, and using fuel sources in place of fossil fuels will be expected to contribute to the establishment of a Sound Material-Cycle Society.

Through these efforts, the amount of waste generated in 2022, when production volume increased, was reduced by approximately 28 tons compared to 2019.

#### The world's first challenge of waste reduction through regeneration of activated carbon technologies.

We have been working on the world's first activated carbon regeneration technology. In 2018, we started actual operation optimized based on the results of the verification test and continue stable operation. The technology applies the force of a supercritical fluid to high-performance activated carbon used at the exhaust processor and has proven to be more successful at prolonging the lifetime of activated carbon compared to the conventional method. As a result, we reduced the amount of activated carbon waste to a half of the previous level.

We continuously will take the initiatives to reuse and make efforts to eliminate the waste.



#### Implement Regional Contribution activities

USJC works to improve the individual environmental consciousness of our employees through various activities, to help them become good environmental citizens, promote the biodiversity conservation, and make environmental and social contributions in their local communities.

#### Kuwana City Adopt Program

As initiatives for Environmental Targets, we carries out clean-up activities in the area surrounding the plant, including the neighborhood park, four times every year. CY 2022 Total Number of Participants: 72

Note: The Adopt Program provides cleaning and beautification activities for roads, parks, and other public spaces by specifying locations for volunteer citizens and businesses.

#### Clean-up Volunteer Activity

We participate in a "River and Sea Cleanup Campaign" every October, an external event sponsored by Ministry of Land, Infrastructure, Transport and Tourism (MLIT) at Ibi River relevant to the Mie Plant. We call on employees and their families to participate as volunteers in the event and actively join in.

We also cleanup the Oku-Osugidani River once a year where we discharge plant wastewater.





ADOPT PROGRAM





River and Sea Cleanup Campaign



Clean up of the Oku-Osugidani River

## Implement Regional Contribution activities

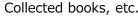
#### ■ Kanagawa Kintaro☆Book Kifu

Since 2021, we have participated in regional contribution activities "Kanagawa Kintaro Book Kifu" in Kanagawa Prefecture, where the head office is located.

USJC asked employees to donate items such as books, comics, CDs, DVDs and games. We endowed 144 items which was valued at some price in 2022.

Profits from the donation will be used by the "Kanagawa Trust Green Fund (Kanagawa Prefecture's green space protection activity)" to pass on Kanagawa's precious green nature to the next generation.





12 つくる責任

CX

15 陸の豊かさ 守ろう

> 質の高い教育 みんなに

#### Activities to Provide Killifish

Every May, we provide neighboring elementary schools with medaka fish (killifish) that have been bred in the Mie Plant for monitoring discharged water.

This is useful for science classes in which 5th grade children raise and observe killifish.



Killifish grew in Discharged Water

## Activities on reduction of environmental burden

## Reduce discharges of VOCs

USJC sets up exhaust-gas treatment equipment for emission prevention of acid and alkaline gas, takes measures to remove organic exhaust-gas (VOCs) by adsorption systems using activated charcoal, and works to reduce the effects on the environment.

In 2022, VOCs emissions increased by approximately 1.3 times compared to the previous year due to increased plant operations.

As VOC emissions are expected to continue to increase due to high-volume operation, we are planning to expand VOC activated carbon adsorption facilities in 2023 to reduce emissions.

### Reduce PFCs emissions

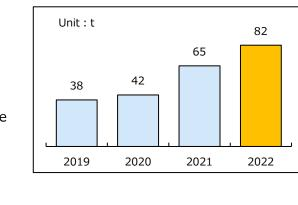
We have been making effort to reduce GHG emissions other than  $CO_2$  (PFC, HFC, NF<sub>3</sub>, SF<sub>6</sub>). On production lines, catalytic decomposition systems have been installed on all equipment producing GHG, and we aggressively promotes GHG emission reduction.

The calculation method has been changed from the IPCC Guidelines 2006 Revision to the 2019 Revision starting with the 2021 results. As a result, more of by-product PFCs generation and emissions were included in the calculation.

## Activities on forest conservation

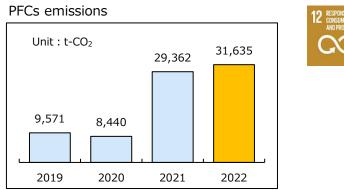
We have been using FSC forest certification paper in our offices since the purchase in 2019 and cooperating in sustainable forest conservation. FSC certification clarifies that products from well-managed forests suitable for environmental, social, and economic benefits are certified with the FSC logo. As more products with this logo enter the market and purchased, it is expected that properly managed forests will be protected, and timber can be consumed while preventing deforestation.

FSC logo is one of the environmental labels used as a guideline for green procurement.



VOCs emissions







#### Reducing CO<sub>2</sub> emissions by cutting down shipments by air through logistics management.

By strengthening time management and shipping by land instead of air, CO<sub>2</sub> emissions from logistics have been reduced. Through this activity, USJC will contribute to the reduction of  $CO_2$  in customer's product life cycle.

#### Reducing the number of engineering lots by TCAD

We use a simulation tool, Technology CAD (TCAD), to reduce environmental burden of technology development. TCAD narrows down experimental conditions and analyze failures, resulting in a decrease in the number of experimental lots. This leads to a decrease in the use of energy, chemicals, and gases for prototyping, contributing to a reduction of environmental burden of Mie Plant.

### Collaboration with Suppliers in Environmental Activities

Recent global trends in reducing environmental burden and the needs of external stakeholders require us to cooperate with suppliers in environmental activities. We have built long term relationships with local onsite gas manufacturers since FY2018 and has been working and exchanging opinions with them to (1) reduce  $CO_2$  emissions, (2) conserve biodiversity and (3) conserve water resources.

### Alien Species Extermination Activities

Every May, as an alien species extermination activity, we get rid of a specific alien species plant "Lance-leaved coreopsis", which is spreading around the site. We will continue to promote activities aimed at complete extermination around the site.

Lance-leaved coreopsis

After Extermination





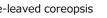
15



Before Extermination







## Efforts to Control Chemical Substances

USJC has been working to respond appropriately to regulations of each country on chemical substances contained in products, and has developed a system for issuing non-use certificates of specified chemical substances in response to customer requests.

We are also working to establish a Hazardous Substance Process Management (HSPM) system. In May 2020, we completely abolished for all products the use of chemicals containing PFOA, which is a persistent organic fluorine compound that may have an adverse effect on the ecosystem.

## Efforts to Enhance Safety and Security in Plant

Since the days of FSL Mie Plant, we have been making ongoing efforts to reduce impacts on aquatic environments, such as contamination of effluent quality with hazardous substances, COD, nitrogen, or phosphorus, through appropriate operation management including adoption of a water-treatment system using the latest technologies.

As for monitoring of effluent quality, we continuously monitor killifish and their breeding in discharged water for biodiversity conservation. The Killifish have bred repeatedly since FY 2012, the year following the start of monitoring.

We set up a new aquarium for monitoring killifish in June 2013 and donates the killifish for educational purposes to local elementary schools as a part of its regional contribution activities. As other efforts to enhance safety and security in the plant, we implemented environmental analysis and confirms compliance with environmental regulations.

As part of safety risk management, we also hold safety promotion liaison conferences with partner companies annually in conjunction with an online meeting as COVID-19 infection measures. We continuously cooperate with partner companies and meets customer's expectations as a safe and secure plant.



Aquarium for monitoring killifish Breeding



Killifish



Regular environmental analyses





Safety promotion liaison conference with partner companies

# Compliance with Environmental Laws and Regulations

## Legal Compliance

USJC maintains the management condition of legal compliance through established quarterly survey and confirmation procedures. We also works to take actions at early stages by gathering the latest information regarding amendments of laws and trends in new regulation.

#### [Compliance]

- USJC reaffirmed compliance through an internal audit based on its environmental management system and verified that there were no problems.
- There was no occurrence of accidents or exceeding of regulatory value according to the results of environment analyses related to wastewater and exhaust gas in 2022.
- Regarding the soil contamination reported to Mie Prefecture and Kuwana City in May 2008, we have been continuing purification work by pumping up contaminated water and monitoring the surrounding environment. We submitted the results to Mie Prefecture and Kuwana City in January, 2023 as a regular report required once a year.

This purification work was completed as the concentration of contaminants in the groundwater remained below the Environmental Quality Standard for more than two years through the measures we had taken so far.

We will continue to monitor the surrounding environment.

• We confirmed that there were no problems related to other regulations or requirements.

## **Environmental Audit**

USJC underwent ISO14001:2015 audit by Japan Environmental Certification Organization (JACO), and acquired ISO14001:2015 certification in March 2019.

In addition, we strive to maintain and improve our environmental management system through an environmental audit every year by internal auditors trained within our company.

To make audits effective, auditor education programs are implemented each year to help improve the competency of its internal auditors. We enhances its auditing system through audits for company-wide legal compliance by auditors with external credentials.

Regarding the matters pointed out in CY2021 internal audit, corrective actions were taken, including measures to prevent any recurrence, and this information is being effectively used for continuous system improvement.

## Environmental Education and Enlightenment Activities

#### Environment Exhibition

We hold an Environmental Month event to raise employee awareness of the environment in every June along with National Environment Month. Through environmental education and photo exhibitions, we strive to raise awareness of employees for contribution to the SDGs, global warming issues, and biodiversity conservation.

#### Environmental Photo Contest

As an opportunity for raising awareness of biodiversity, every year we ask employees to submit photos relating to biodiversity, and a biodiversity photo exhibition is held to display the most outstanding works. Through these efforts, we will continue to strive to raise awareness among employees so that they will be more interested in protecting the natural environment.

First Prize in 2022



Prize for Excellence in Quality



# United Semiconductor Japan Co., Ltd.

Name of supervising division: FACILITIES DEPT. Environmental Management Sect. Address: 2000 Mizono, Tado-cho, Kuwana, Mie, 511-0118, JAPAN TEL: +81-594-48-5512 FAX: +81-594-49-5210 Publishing supervisor: President Michiari Kawano Editing supervisor: Satoshi Kezuka Issued date: August 2023 Report covered period: January to December,2022 URL : http://www.usjpc.com/csr